















WHO WE ARE

Children & Families First is a nonprofit organization that provides educational and social services to help young children and families reach their full potential. Founded in 1967, we offer quality, comprehensive programs for young children and families in Guilford and Rockingham Counties in collaboration with numerous community partners.

Children & Families First serves more than 6,000 children and families each year through six programs designed to support families in the following areas:

- Early Childhood Education: Head Start & Early Head Start
- Healthy Pregnancy & Parenting: Nurse Family Partnership
- Education & Training:
 Regional Child Care Resources
 & Referral
- Adult Education & Employment: Family Success Center Family Learning Center at Brentwood
- Family Literacy & Engagement: Learning Together Family Literacy

Children & Families First currently has close to 400 employees and is one of the largest nonprofit organizations in Guilford County, North Carolina.

OUR MISSION

Empowering and inspiring young children and families to build skills, resilience and confidence to fulfill their vision of success.

CHILDREN & FAMILIES FIRST LEADERSHIP

BOARD OF DIRECTORS

Odell Cleveland, Board Chair Mark Hagenbuch, Treasurer Renae Sigmon, Secretary

SENIOR LEADERSHIP

Maria Layne-Stevens Chief Executive Officer

Larry Jones Chief Operations Officer

Melissa Martinez Chief Fiscal Officer

Daintry O'Brien Chief Development Officer

GENERAL INFORMATION

Children & Families First 1200 Arlington Street Greensboro, NC 27406

Phone: (336) 378-7700 Fax: (336) 378-7708

Head Start Director: Martha Durhal

Email: Martha.Durhal@cff-nc.org

Website: www.childrenandfamiliesfirstnc.org

TABLE OF CONTENTS

Head Start & Early Head Start Program Overview 5-7
Head Start & Early Head Start 2022 Financials
Head Start & Early Head Start 2023 Budget
Early Head Start CCP 2022 Financials10
Early Head Start CCP Rockingham County 2022 Financials 11
American Rescue Plan Act (ARPA) 2022 Financials12
American Rescue Plan Act (ARPA) 2023 Budget13
Coronavirus Response Relief Supplemental

HISTORICAL TIMELINE 1967 Children & Families First opens in Greensboro, NC Head Start (HS) 1975 Home-based instruction introduced, bringing early childhood education 1979 Children & Families First expands Head High Point, NC 2000 Early Head Start (EHS) services are added. serving children ages 0-3. 2015 Head Start (EHS) Child Care Partnership grant opens 100 EHS slots in our High Point Centers. 2017 Receipt of an EHS 2021 Receipt of an EHS grant opens 116 slots in Rockingham County



PROGRAM HISTORY

Children & Families First was founded in 1967. Our mission is empowering and inspiring young children and families to build skills, resilience and confidence to fulfill their vision of success, and since 1973 we have served over 40,000 children through our Head Start programs in Guilford County.

We are deeply committed to early childhood education, and through the years have expanded our services to support the educational development of low-income children in our community, introducing home-based instruction in 1975, Early Head Start programs in 2000, and securing funding to increase the availability of Early Head Start slots in our Greensboro and High Point centers.

Children & Families First strives to remain a leader in early childhood development, and looks to serve more than 1,100 children in the 2023-2024 school year.

CENTERS & ACTIVITIES

Passionate and professionally trained teachers provide high-quality early childhood education at each of Children & Families First's 14 child care centers, ensuring that children receive the foundation necessary to achieve success in school.

Twelve of our 14 centers carried a 5-star rating from the North Carolina Division of Child Development and Early Education.

PARENTAL INVOLVEMENT

Parents continue to be a vital part of our Head Start and Early Head Start programs. Their involvement in the classroom, story time, center events and parenting workshops help facilitate our efforts to provide a holistic approach to learning.



HEALTH SERVICES

We understand the importance of identifying children's health needs early on, and how failing to provide these needs may adversely impact their health and learning in the future. Through our Centers, children obtained their required health and wellness assessments.

Medical Assessments Provided

Head Start: 70%

Early Head Start: 62%

Early Head Start CCP EXP: 69%

Dental Assessments Provided

Head Start: 37%

Early Head Start: 44%

Early Head Start CCP EXP: 38%

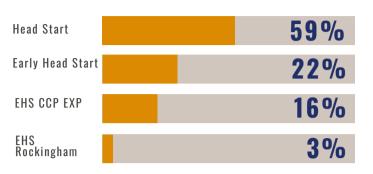


INTERNAL FINANCIAL AUDIT

An annual audit was conducted in compliance with the requirements described in the U.S. Office of Management and Budget Circular A-133. The most recent audit found that Children & Families First Head Start and Early Head Start complied in all material respects with the requirements applicable to each of its major Federal programs for the year ending December 31, 2022.

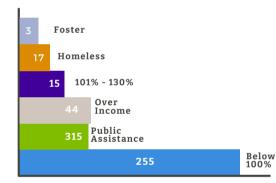
ENROLLMENT

Total Children Served: 1,106

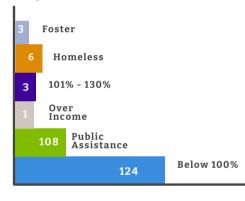




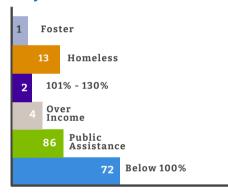
Eligible Children Served - Head Start: 649



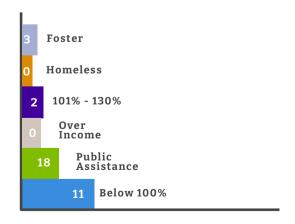
Eligible Children Served -Early Head Start: 245



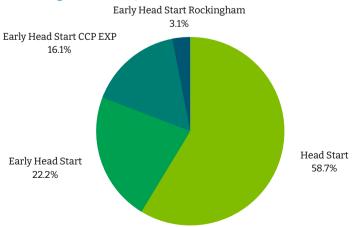
Eligible Children Served -Early Head Start CCP EXP: 178



Eligible Children Served -Early Head Start Rockingham: 34

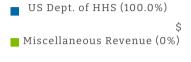


Average Monthly Funded Enrollment

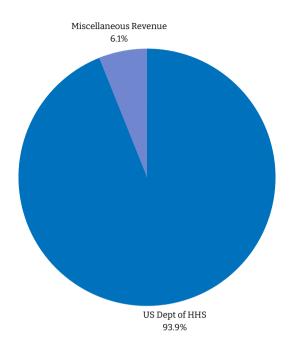


HEAD START & EARLY HEAD START 2022 FINANCIALS

Public & Private Funds



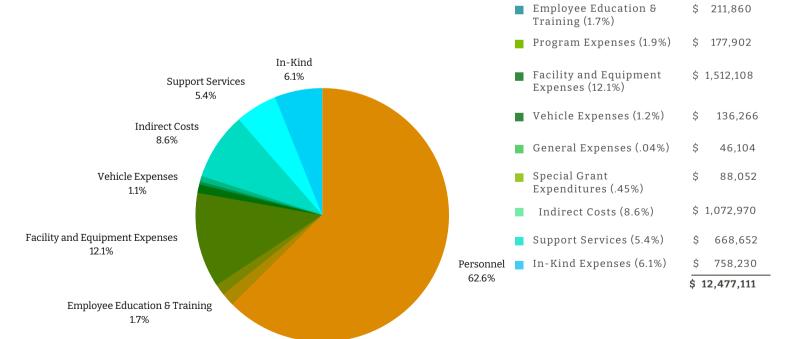
\$11,718,881 758,230 \$12,477,111



Personnel (62.6%)

\$ 7,804,967

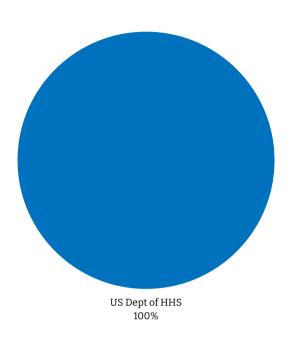
Expenditures



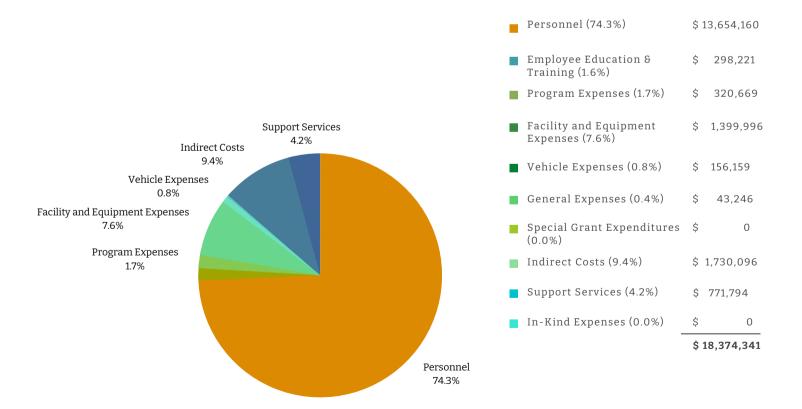
HEAD START & EARLY HEAD START 2023 BUDGET

Public & Private Funds

- US Dept. of HHS (100%) \$18,374,341
- Miscellaneous Revenue (0%) \$ 0 \$ 18,374,341

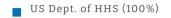


Budgeted Expenditures



EARLY HEAD START CHILD CARE PARTNERSHIP 2022 FINANCIALS



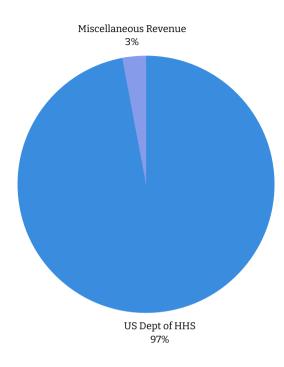


\$4,610,174

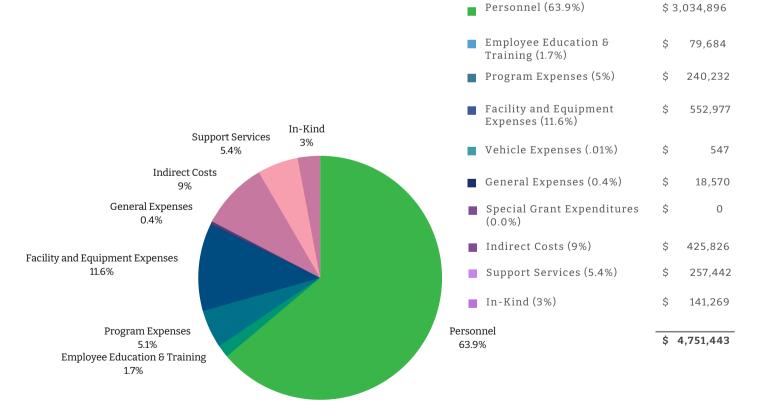
Miscellaneous Revenue (3%)

\$ 141,269

\$4,751,443



Expenditures



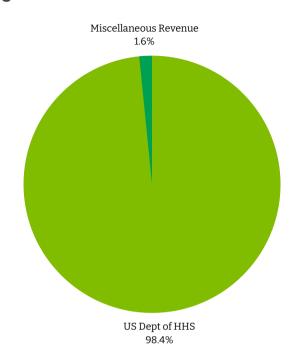
EARLY HEAD START CHILD CARE PARTNERSHIP ROCKINGHAM CO. 2022 FINANCIALS



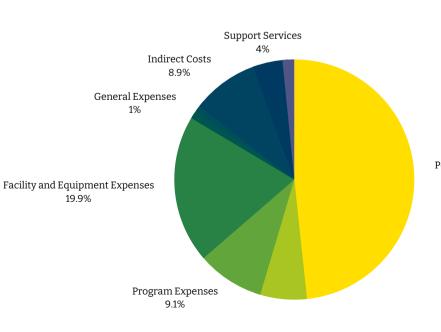


■ Miscellaneous Revenue (1.6%) \$ 69,531

\$4,379,569



Expenditures



Personnel (48.3%) \$ 2.115.761 Employee Education & \$ 274.897 Training (6.2%) Program Expenses (9.1%) \$ 396,918 Facility and Equipment \$ 871,575 Expenses (19.9%) ■ Vehicle Expenses (0.6%) 2,590 General Expenses (1%) \$ 45,346 Special Grant Expenditures 35,711 Indirect Costs (8.9%) \$ 391,889 Support Services (4%) \$ 175,351 ■ In-Kind Expenses (1%) 69,531 \$ 4,379,569

Personnel

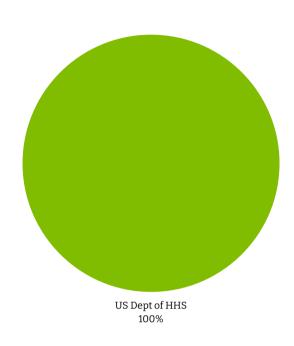
ANNUAL REPORT 2022-23

48.3%

AMERICAN RESCUE PLAN ACT 2022 FINANCIALS







\$ 354.575

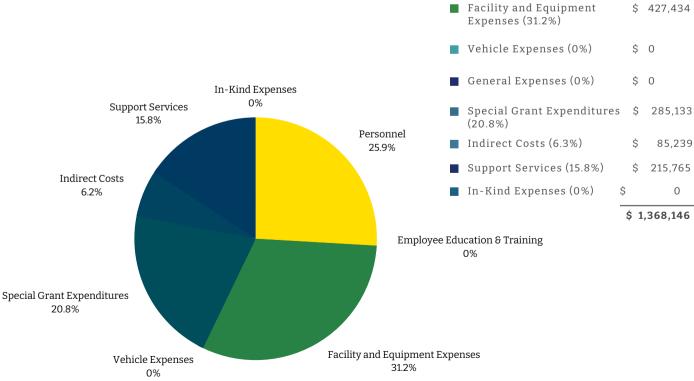
\$ 0

Personnel (25.9%)

Employee Education & Training (0%)

Program Expenses (0%)





AMERICAN RESCUE PLAN ACT 2023 BUDGET

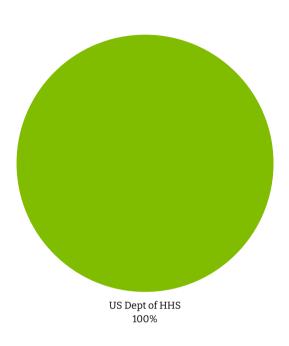
Public & Private Funds



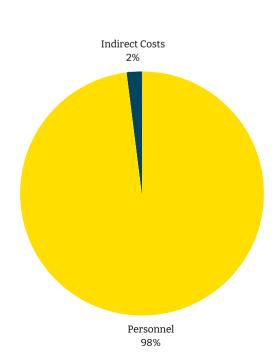
\$279,072

■ Miscellaneous Revenue (0%)

\$ 0 \$279,072



Budgeted Expenditures



Personnel (98%)	\$ 273,415
Employee Education 8 Training (0%)	\$ 0
Program Expenses (0%)	\$ 0
Facility and Equipment Expenses (0%)	\$ 0
■ Vehicle Expenses (0%)	\$ 0
■ General Expenses (0%)	\$ 0
Special Grant Expenditures (0%)	\$ 0
■ Indirect Costs (2%)	\$ 5,657
Support Services (0%)	\$ 0
■ In-Kind Expenses (0%)	\$ 0
	\$ 279,072

CORONAVIRUS RESPONSE AND RELIEF SUPPLEMENTAL APPROPRIATIONS 2022 FINANCIALS

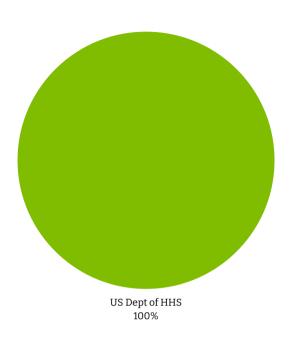
Public & Private Funds



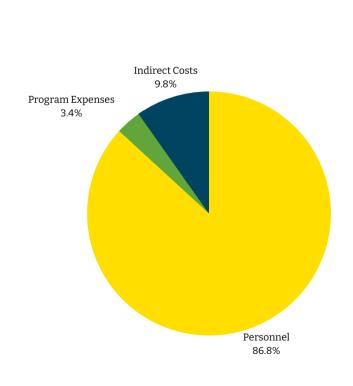
\$419,249

Miscellaneous Revenue (0%)

\$ 0 \$419,249



Budgeted Expenditures



Personnel (86.8%) \$ 363,954 Employee Education & 0 Training (0%) Program Expenses (3.4%) \$ 14,225 Facility and Equipment 0 Expenses (0%) Vehicle Expenses (0%) 0 General Expenses (0%) Special Grant \$ 0 Expenditures (0%) Indirect Costs (9.8%) \$ 41,070 Support Services (0%) 0 ■ In-Kind Expenses (0%) \$419,249



Every child deserves the opportunity to receive a highquality education in a safe and supportive environment.